Using the DNaseI hypersensitivity data from encode in R

VJ Carey

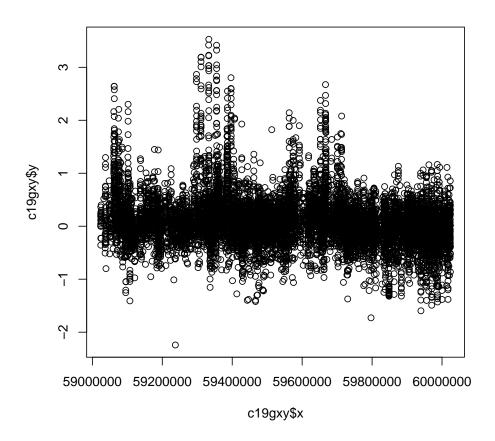
April 15, 2008

1 Introduction

Annotation tracks from UCSC hg18 can be used with Bioconductor to help establish genomic contexts of events or alterations. The CD4-based hypersensitivity assays are collected in the structure rawCD4 in package encoDnaseI:

```
> library(encoDnaseI)
> data(rawCD4)
> rawCD4
hg18track (storageMode: lockedEnvironment)
assayData: 382713 features, 1 samples
  element names: dataVals
phenoData
  sampleNames: 1
  varLabels and varMetadata description: none
featureData
  featureNames: 1, 2, ..., 382713 (382713 total)
  fvarLabels and fvarMetadata description:
    bin: given bin
    chrom: chr..
    chromStart: numeric origin
    chromEnd: numeric close
experimentData: use 'experimentData(object)'
  pubMedIds: 16791207
Annotation:
   At present, we can subset the data by casting a chromosome number:
> c19g = rawCD4[chrnum(19)]
> c19g
```

```
hg18track (storageMode: lockedEnvironment)
assayData: 11158 features, 1 samples
  element names: dataVals
phenoData
  sampleNames: 1
  varLabels and varMetadata description: none
featureData
  featureNames: 129572, 129573, ..., 140729 (11158 total)
  fvarLabels and fvarMetadata description:
    bin: given bin
    chrom: chr..
    chromStart: numeric origin
    chromEnd: numeric close
experimentData: use 'experimentData(object)'
  pubMedIds: 16791207
Annotation:
   And we can get a trace of values along the chromosome:
> c19gxy = getTrkXY(c19g)
> plot(c19gxy)
```



2 Coupling the DnaseI series to genetics of gene expression

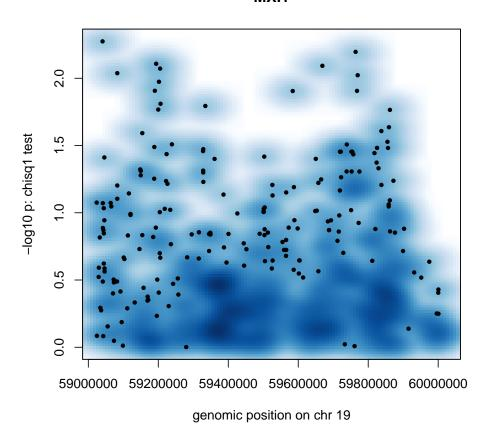
We would like to subset a racExSet from GGdata and look at snps that are in regions of high DNaseI sensitivity. Some infrastructure to help with this is:

```
> clipSnps = function(sms, chrn, lo, hi) {
+    allp = getSnpLocs(sms)
+    allp = allp - allp[1]
+    ok = allp >= lo & allp <= hi
+    thesm = smList(sms)[[1]]
+    rsn = colnames(thesm)
+    rid = rsn[which(ok)]
+    thesm = thesm[, rid, drop = FALSE]
+    nn = new.env()
+    tmp = list(thesm)</pre>
```

```
names(tmp) = as.character(chrn)
      assign("smList", tmp, nn)
      sms@smlEnv = nn
      sms@activeSnpInds = which(ok)
+
+
+ }
> rangeX = function(htrk) {
      range(getTrkXY(htrk)$x)
+ }
   So we get the information on expression and SNPs in chr19g and filter:
> library(GGtools)
> library(GGdata)
GGdata loading...
> data(hmceuB36)
> rs19g = rangeX(c19g)
> c19gf = clipSnps(hmceuB36[chrnum(19), ], chrnum(19), rs19g[1],
      rs19g[2])
> c19gf
snp.matrix-based genotype set:
number of samples: 90
number of snp.matrix: 1
annotation:
 exprs: illuminaHumanv1.db
 snps: snp locs package: GGdata ; ncdf ref: GGdata_hmceuLocs.nc
Expression data: 47293 x 90
Phenodata: An object of class "AnnotatedDataFrame"
  rowNames: NA06985, NA06991, ..., NA12892 (90 total)
  varLabels and varMetadata description:
    famid: hapmap family id
    persid: hapmap person id
    isAdad: logical TRUE if person is a father
    (9 total)
   A gene-specific screen can be computed as follows:
> smxi1 = gwSnpScreen(genesym("MXI1"), c19gf, chrnum(19))
[1] "GI_18641367-A" "GI_18641367-I" "GI_18641369-I"
```

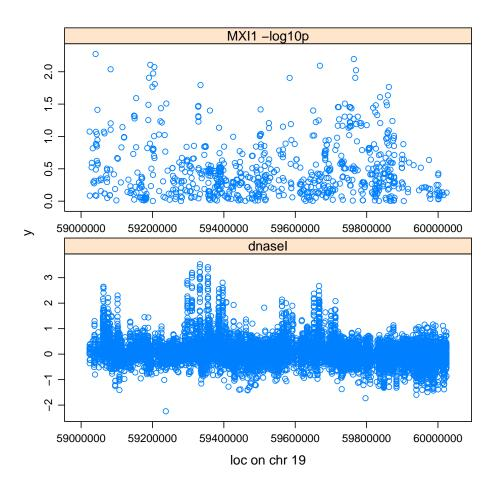
> plot(smxi1)

MXI1



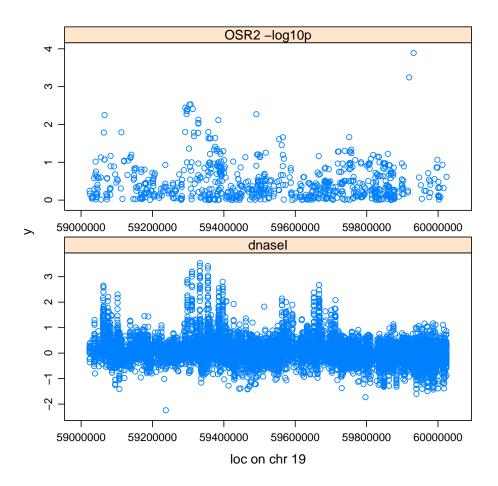
We'd like to look at the SNP screen results juxtaposed with the DnaseI results.

> print(juxtaPlot(c19g, smxi1))



Another example:

- > sOSR2 = gwSnpScreen(genesym("OSR2"), c19gf, chrnum(19))
- > print(juxtaPlot(c19g, sOSR2))



We can score the highly associated snps for closeness to a highly DnaseI sensitive region using ALICOR:

```
fn = featureNames(c19gf)[which(mads > quantile(mads,
+
+
              0.97))]
      n19g = c19gf[exFeatID(fn), ]
      if (file.exists("tw19g.rda"))
+
          load("tw19g.rda")
+
      if (!exists("tw19g"))
          tw19g = twSnpScreen(n19g, chr19gmeta, ~., fastAGMfitter)
      if (!file.exists("tw19g.rda"))
+
          save(tw19g, file = "tw19g.rda")
      if (file.exists("allscor.rda"))
+
          load("allscor.rda")
      if (!exists("allscor"))
+
          allscor = sapply(tw19g, function(x) {
              if (inherits(x, "try-error"))
                  return(NA)
              else return(ALICOR(x, c19g))
          7)
      if (!file.exists("allscor.rda"))
+
          save(allscor, file = "allscor.rda")
+ }
```

With these scores, we can find gene-snp combinations for which association is at least partly synchronized with DHS. Algorithms for systematically assessing synchronicity are in development.